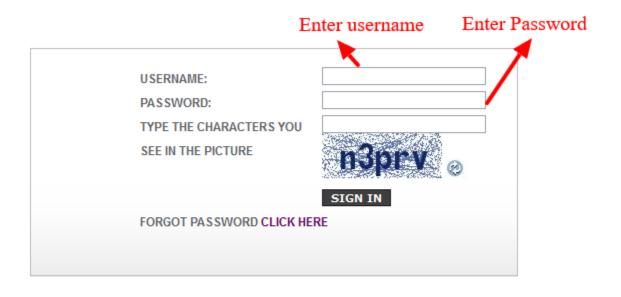
Login and apply guideline for Renewal candidate TSP portal

step :-> i) After Registration you have a username and a password. Next click on student login menu from tsp portal then appearing login panel.

ii) Enter your username and password Your login panel screenshot below.



Candidate Login Area

iii) After successful login, you will be landed to your working panel/dashboard with following left menu for your activities to be performed in a step wise manner.

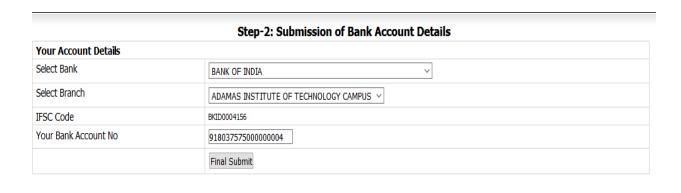
Step 1: Update Personal Details Step 2: Submit Your Bank Account Details Step 3: Apply for Scholarship Step 4: Download Filled-in Application Form Profile

Welcome To Candidate Panel Username: mohonkumar		කි Website Home කි Dashboard Home ම Logo	ut
Step 1: Update Personal Details Step 2: Submit Your Bank Account Details Step 3: Apply for Scholarship Step 4: Download Filled-in Application Form Profile	Dear Candidate, Please remember the following. See the menu at the left hand side. See various Steps. In step-1, you will verify and may edit your personal information and then submit to proceed to next step 2. In step-2, you need to provide bank information and then submit to proceed to next step 3. In Step-3, you need to provide all the relavant details for your present study and past results. Once submitted you will get parmanent id. This Id step 4. In Step-4, you can download the filed-in form. Keep this file with you, you can download this file later also after login in to the system.	i is required for your future communications. Now to proceed to ne	xt

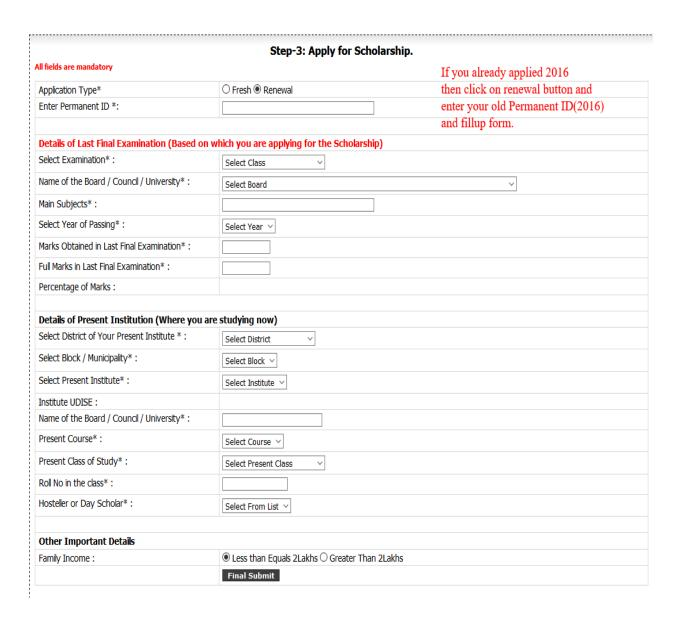
iv) Follow this left menu step by step. At first edit personal information if required show the screenshot below.

Step-1: Update Profile				
First Name:*	моном			
Middle Name:	KUMAR			
Last Name:	ALI			
Father's Name:*	DATAN ALI			
Mother's Name:*	TANIA ALI			
	17.1121.7.162			
Husband's Name (for Married Woman Applicant):				
Aadhar No :	123456987159			
Date of Birth(Click on calender icon]*:	1996-05-02			
Gender:*	Male O Female OOthers			
Are you Physically Handicapped?*	○ Yes ® No			
Marital Status:*	● Unmarried ○ Married			
Select Religion:*	Muslim			
Family Income(Rs) per Year*:	96000			
Mobile: *	9220120000			
Phone:				
Email ID:	ADMIN@GMAIL.COM			
Your Correspondence Address				
Address:*	VILL-PURULIA POST-PURULIA			
Select District:	PURULIA			
Select Block / Municipality / Municipal Corporation:	PURULIA MUNICIPALITY V			
City:	PURULIA			
Pin Code:*	723151			
Your Permanent Address				
Address:*	VILL-PURULIA FOST-PURULIA			
Select District:	PURULIA V			
Select Block / Municipality / Municipal Corporation:	PURULIA MUNICIPALITY V			
City:	PURULIA			
Pin Code:*	723151			
Submit				

v) Click on step2 from menu to provide your bank account details



vi) Click on step3 from left menu for apply



- vi) You will get the SMS for successfully with your Permanent ID.
- vii) Download application from left menu step 4: And

Taken a printout of this application and submit to your institution with necessary documents for verification.